





MSM381ACT001 is an omnidirectional, Top-ported, analog output MEMS microphone. It has high performance and reliability.

MSM381ACT001 is available in a thin 2.75 mm \times 1.85 mm \times 1.0 mm metal can LGA package. It is SMT compatible with no sensitivity degradation.

APPLICATIONS


- ♦ Laptop
- ♦ Tablet computer
- ♦ Bluetooth headset
- ♦ Earphone
- ♦ Wearable intelligent equipment

FEATURES

- ♦ Miniature
- ♦ Omnidirectional
- ♦ Standard SMD Reflow
- Compatible with Sn/Pb and Pb-free solder processes
- ♦ RoHS/Halogen free compliant
- ♦ Sensitivity Matching within +/-1dB

PRODUCT VIEW









ABSOLUTE MAXIMUM RATINGS

Parameter	Maximum value	Unit
Supply Voltage	-0.3 to 4.0	V
Sound Pressure Level	140	dB SPL
Storage temperature	-40 to 100	°C

Stresses exceeding these "Absolute Maximum Ratings" may cause permanent damage to the device. These are stress ratings only. Functional operation at these or any other conditions beyond those indicated under "Acoustic & Electrical Specifications" is not implied. Exposure beyond those indicated under "Acoustic & Electrical Specifications" for extended periods may affect device reliability.

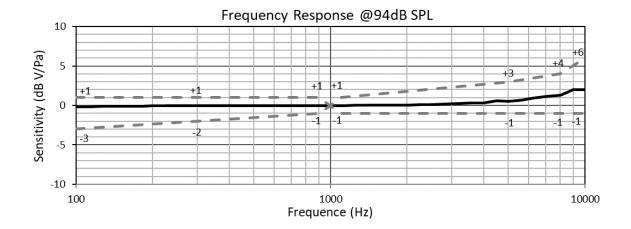
ACOUSTIC & ELECTRICAL SPECIFICATIONS

All data taken at 25°C, Relative Humidity 45±5% unless otherwise specified						
	Limits		unit	condition		
	Min.	Nom.	Max.			
Directivity		Omni direction	al			
Sensitivity	-39	-38	-37	dB	@1kHz ref 1V/Pa	
Operation voltage	1.5	-	3.6	V		
Freq. range	Refer to	the frequency graphic	response	Hz	Ref to sensitivity@1kHz	
Sensitivity loss across supply voltage	No chang	e across the vo	Itage range	dB		
Signal to noise ratio	-	62	-	dB	20 kHz bandwidth, A-weighted	
THD	-	0.1	-	%	94dB SPL @1kHz S =Nom, Rload > 2 k	
AOP	-	128	-	dB SPL	10% THD @1kHz S =Nom, Rload > 2 k	
Polarity	Incre	easing output v	oltage	Increasing soun pressure		
Output impedance	-	170	-	Ω	@1kHz	
DC Output		0.7		V		
PSRR	-	80	-	dB	200mVpp sine wave @ 1 kHz, VDD = 1.8V	
PSR	-	-110	-	dBV(A)	100 mVpp square wave@ 217 Hz, VDD = 1.8V, A-weighted	
Current consumption	-	175	-	μΑ		





TYPICAL FREQUENCY RESPONSE

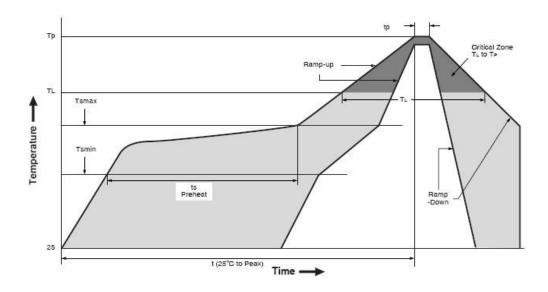






SMT Parameters:

Recommend reflow profile:



Description	Parameter	Pb-free
Average ramp-up rate	T _{smax} to T _P	3°C/sec max
Preheat		
Minimum temperature	T _{SMIN}	150 °C
Maximum temperature	T _{SMAX}	200 °C
Time(T _{SMIN} to T _{SMAX})	t_S	60 sec to 180 sec
Ramp-up rate	T _{SMAX} to T _L	1.5 ~ 2 °C/sec
Time maintained above liquidus temperature	t _L	60 sec to 150 sec
Liquidus temperature	TL	217 °C
Peak temperature	T _P	260 °C
Time within 5°C of actual peak temperature	t _P	20 sec to 40 sec
Ramp-down rate	T _P to T _{smax}	6 °C/sec max
Time 25 °C (t25 °C) to peak temperature	t	8 minutes max

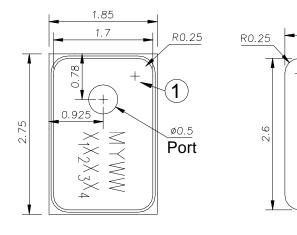
NOTE: When MEMS MIC is soldered on PCB, the reflow profile is set according to solder paste and the thickness of PCB etc.

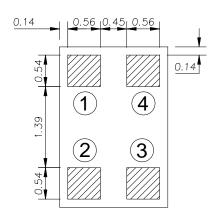




OUTLINE DIMENSIONS AND PIN DEFINITION:







TOP VIEW SIDE VIEW BOTTOM VIEW

PIN function description

	•
PIN#	Function
1	VDD
2	GND
3	GND
4	OUT

Item	Dimension	Tolerance
Length (L)	2.75	±0.10
Width (W)	1.85	±0.10
Height (H)	1.00	±0.10
Acoustic Port (AP)	Ø0.5	±0.05

Dimensions are in millimeters, tolerance is ±0.15mm unless otherwise specified.

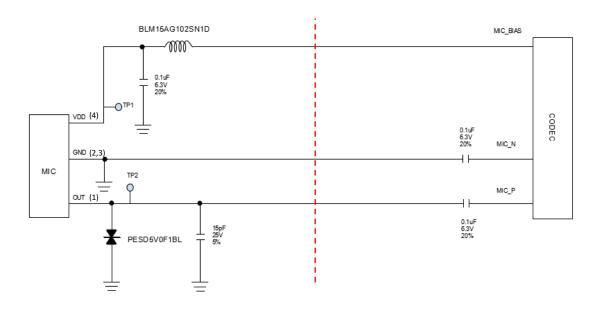
	М	Memsensing
MYWW	Υ	Year(A~Z)
$X_1X_2X_3X_4$	WW	Week
	$X_1X_2X_3X_4$	Serial Number





RECOMMENDED INTERFACE CIRCUIT:

Recommended Application Example (differential amplification circuit)



NOTE: It is recommended that the components on the left side of red line be placed close to MIC, and components on the right side of red line be placed close to codec.





- (A) MSL (moisture sensitivity level) Class 1.
- (B) Maximum of 3 reflow cycles is recommended.

I In order to minimize device damage:

Do not board wash or clean after the reflow process.

Do not brush board with or without solvents after the reflow process.

Do not directly expose to ultrasonic processing, welding, or cleaning.

Do not insert any object in port hole of device at any time.

Do not apply air pressure into the port hole.

Do not pull a vacuum over port hole of the microphone.

Do not apply a vacuum when repacking into sealed bags at a rate faster than 0.5 atm/sec.

STORAGE AND TRANSPORTATION

- (A) Keep MEMS MIC in warehouse with less than 75% humidity and without sudden temperature change, acid air, any other harmful air or strong magnetic field.
 Recommend floor life (out of bag) at factory no more than 4 weeks.
- (B) The MEMS MIC with normal pack can be transported by ordinary conveyances. Please protect products against moist, shock, sunburn and pressure during transportation.

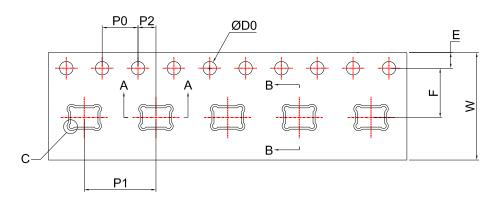
MATERIALS STATEMENT

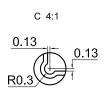
Meet the requirements of MEMSensing standard on hazard substances control (including RoHS2.0+REACH+Halogen-Free, etc.), with "HSF" identification on label.

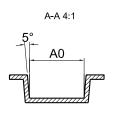


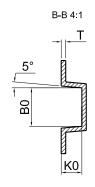


PACKAGING & MARKING DETAIL:

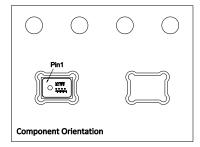








Direction of Feed



ITEM	W	Е	F	ØD0	K0
DIM(mm)	12.00±0.30	1.75±0.10	5.50±0.10	1.500010	1.15±0.10
ITEM	P0	10P0	P1	A0	В0
DIM(mm)	4.00±0.10	40.00±0.20	8.00±0.10	3.05±0.10	2.15±0.10
ITEM	P2	Т			
DIM(mm)	2.00±0.10	0.25±0.05			

Note:

- 1) Dimensions are in mm;
- 2) Don't put the vacuum suction nozzle alignment the port hole;
- 3) Tape &Reel Per EIA-481 standard;
- 4) Label applied to external package and direct to reel;
- 5) Static voltage <100V;

Model Number	Reel Diameter	Quantity Per Reel
MSM381ACT001	13 inch	5700





RELIABILITY SPECIFICATIONS

Test	Description
Thermal Shock	100 cycles air-to-air thermal shock from -40°C to +125°C with 15 minute soaks.
High Temperature Storage	1,000 hours at +105°C environment
Low Temperature Storage	1,000 hours at -40°C environment
Reflow	5 reflow cycles with peak temperature of +260°C
ESD-HBM	3 discharges of ±2 kV direct contact to I/O pins.
ESD- LID-GND	3 discharges of ±8 kV direct contact to lid while unit is grounded.
ESD-MM	3 discharges of±200V direct contact to I/O pins.
Vibration	4 cycles of 20 to 2,000 Hz sinusoidal sweep with 20 G peak acceleration lasting 12 minutes in X, Y, and Z directions.
Mechanical Shock	3 pulses of 10,000 G in the X, Y and Z direction
High Temperature Bias	1,000 hours at +105°C under bias
Low Temperature Bias	1,000 hours at -40°C under bias
Temperature/Humidity Bias	1,000 hours at +85°C/85% R.H. under bias.
Drop Test	To be no interference in operation after dropped to 1.0cm steel plate 18 times from 1.5 meter height

NOTE:Sensitivity should vary within ±3dB from initial sensitivity. (The measurement to be done after 2 hours of conditioning at 20±2 °C, R.H 60%~70%)

Est.

2008

MSM381ACT001

Analog output MEMS microphone







REVISION HISTORY:

Revision	Subjects (major changes since last revision)	Date
0.8	Preliminary Edition	2021-03-04
0.9	Update dimensions	2021-03-30
1.0	Update dimensions	2021-04-08
1.1	Update SNR and Frequency Response	2021-07-09

公司销售、技术支持联系方式

(http://www.memsensing.com)

For English:

 ${\it MEMSensing Microsystems (Suzhou, China)}$

Co., Ltd.

No. 99 Jinji Lake Avenue, Bldg. NW-09, Suite 501

Suzhou Industrial Park, China 215123

Phone: +86 512 62956055 Fax: +86 512 62956056 中文用户:

苏州敏芯微电子技术股份有限公司

苏州工业园区金鸡湖大道 99 号, NW-09 楼, 501 室

中国 215123

电话: +86 512 62956055 传真: +86 512 62956056

<u>Disclaimer</u>: specifications and characteristics are subject to change without notice. MEMSensing

Microsystems Co., Ltd. assumes no liability to any customer, licensee or any third party for

damages or any kind of nature whatsoever related to using this technical data.